

BOARD OF DIRECTORS

METROPOLITAN ATLANTA RAPID TRANSIT AUTHORITY

BOARD WORK SESSION

THURSDAY, FEBRUARY 8, 2024

ATLANTA, GEORGIA

MEETING MINUTES

1. CALL TO ORDER AND ROLL CALL

Chair Kathryn Powers called the meeting to order at 12:00 P.M.

Board Members Al Pond

Present: Stacy Blakley

James Durrett
William Floyd
Roderick Frierson
Freda Hardage
Kathryn Powers
Rita Scott
Thomas Worthy

Jennifer Ide Sagirah Jones

Board Members Russell McMurry

Absent: Valencia Williamson

Jacob Tzegaegbe Jannine Miller

Staff Members Present: Collie Greenwood

Ralph McKinney Kevin Hurley Rhonda Allen Peter Andrews George Wright

Michael Kreher Carrie Rocha Also in Attendance: Justice Leah Ward Sears, Jonathan Hunt, Paula Nash, Jacqueline

Holland, Tyrene Huff, Kenya Hammond

2. CHAIR'S REPORT

Approval of the January 11, 2024 Work Session minutes.

Approval of the January 11, 2024, Work Session minutes. On a motion by Board Member Durrett, seconded by Board Member Ide, the motion passed by a vote of 8 to 0 with 8 members present.

3. GM/CEO REPORT

White House Roundtable on Clean Bus Manufacturing

2026 World Cup Atlanta Games Schedule

MPD Briefing

FY24 Financial Highlights December 2023

4. EXECUTIVE SESSION

Real Estate

Litigation

Personnel

5. OTHER MATTERS

Following the executive session, a discussion ensued regarding the status of Clayton County BRT and the proposed locations of stops in Fulton County. The conversation was led by Board Member Blakey related to her concerns about stops being potentially removed from the route.

6. ADJOURNMENT

The Work Session meeting adjourned at 1:42 P.M.

Respectfully submitted,

Tyrene L. Huff

Assistant Secretary to the Board

yene L. Huff

YouTube link: https://www.youtube.com/live/JiaNbKMCncY?feature=shared





Part 1 Crimes 2023

- Reduced total Part 1 Crimes by 6%
- Reduced violent crime by 15%

- Largest increase in Auto Theft (50 v 16)
 - Hyundai and Kia 95% of thefts
 - 5 Parking decks/lots 70% of thefts



FTA Definition of Transit Worker Assault (March 2023)

A circumstance in which an individual knowingly, without lawful authority or permission, and with intent to endanger the safety of any individual, or with a reckless disregard for the safety of human life, interferes with, disables, or incapacitates a transit worker while the transit worker is performing the duties of the transit worker.



NTD Reporting Requirements

Non-Major: Assault with no injury

Major:

Assault with significant injury resulting in hospitalization



Transit Worker Assaults



MARTA POLICE DEPARTMENT EMPLOYEES VICTIMS OF A CRIME Dec 2023



CHIEF M. SCOTT KREHER
OPERATIONS D/C: W. DAVENPORT ADMINISTRATION D/C: P. McKINZIE

<u></u>	 _						
mployee Name (Dept.)	Date of Incident	Case Number	Date Report Provided	Charge(s)	Jurisdiction	Crime Type	Department
Ofc. Mullooly	12/1/2023	2023110250	12/1/2023	Obstruction	Dekalb	Non-Major	Police
Ofc. Alexander	12/1/2023	2023110510	12/1/2023	Obstruction	Fulton	Non-Major	Police
Sgt. Williams	12/1/2023	2023110510	12/1/2023	Obstruction	Fulton	Non-Major	Police
Ofc. White	12/3/2023	2023111014	12/3/2023	Disorderly Conduct	Fulton	Non-Major	Police
Ofc. Harper	12/4/2023	2023111483	12/4/2023	Aggrevated Assault	Fulton	Major	Police
Ofc. Lewis	12/4/2023	2023111483	12/4/2023	Obstruction	Fulton	Non-Major	Police
Ofc. Dailey	12/4/2023	2023111483	12/4/2023	Obstruction	Fulton	Non-Major	Police
Ofc. Smith	12/4/2023	2023111483	12/4/2023	Obstruction	Fulton	Non-Major	Police
Ofc. Rambert	12/4/2023	2023111483	12/4/2023	Obstruction	Fulton	Non-Major	Police
Lt. Ferna	12/5/2023	2023111670	12/5/2023	Obstruction	Fulton	Non-Major	Police
Sgt. Johnson	12/5/2023	2023111920	12/6/2023	Disorderly Conduct	Atlanta	Non-Major	Police
Ofc. Paul	12/8/2023	2023113058	12/9/2023	Obstruction	Dekalb	Non-Major	Police
Ofc. Perdue	12/9/2023	2023113330	12/9/2023	Obstruction	Clayton	Non-Major	Police
Lay, Michael	12/10/2023	2023113529	12/10/2023	Disorderly Conduct	College Park	Non-Major	Other Employe
Cpl. Lee	12/11/2023	2023113714	12/11/2023	Obstruction	Clayton	Non-Major	Police
Ofc. Howard	12/15/2023	2023114961	12/15/2023	Disorderly Conduct	Atlanta	Non-Major	Police
Sgt. Williams	12/15/2023	2023115135	12/15/2023	Disorderly Conduct	Atlanta	Non-Major	Police
Ofc. Bodson	12/17/2023	2023115756	12/17/2023	Simple Battery	Fulton	Non-Major	Police
Ofc. Richards	12/18/2023	2023116063	12/18/2023	Obstruction	Clayton	Non-Major	Police
Ofc. Smith	12/18/2023	2023116063	12/18/2023	Obstruction	Clayton	Non-Major	Police
Jackson, Milton	12/18/2023	2023116130	12/19/2023	Aggrevated Assault	Atlanta	Non-Major	Bus Operator
Holley, Anthony	12/19/2023	2023116144	12/19/2023	Disorderly Conduct	Clayton	Non-Major	Bus Operator
Ofc. Mullooly	12/20/2023	2023116731	12/20/2023	Obstruction	Dekalb	Non-Major	Police
Ofc. M. Joseph	12/21/2023	2023116787	12/21/2023	Obstruction	Clayton	Non-Major	Police
Brown, Shantria	12/22/2023	2023117263	12/22/2023	Simple Assault	Dekalb	Non-Major	Bus Operator
Ofc. Peterman	12/23/2023	2023117303	12/23/2023	Obstruction	Dekalb	Non-Major	Police
Mohamed, Janssen	12/26/2023	2023118064	12/26/2023	Simple Assault	Fulton	Non-Major	Bus Operator
Mohamed, Janssen	12/26/2023	2023118165	12/26/2023	Simple Assault	Fulton	Non-Major	Bus Operator
Cpl. Phan	12/28/2023	2023118645	12/28/2023	Obstruction	Dekalb	Non-Major	Police
Williams, Robert	12/29/2023	2023118999	12/29/2023	Indecent Exposure	Clayton	Non-Major	Other Employe
Bryant, Sherry	12/30/2023	2023119326	12/30/2023	Simple Assault	Dekalb	Non-Major	Other Employe
, , , , , , , , , , , , , , , , , , , ,	, ,		, = =, = =				
							+
٦	Total number of case	25					
Total number of Individuals i		31					
	Total arrests	19					
Operators Operators	<u>Police</u>	Other Employees					
5	23	3					



Criminal Investigations Unit Clearance Rate

MPD

National Rate (2022)*

Homicide	100%	52%
Robbery	72%	23%
Agg. Assault	78%	41%
Auto Thefts	66%	9%

https://www.statista.com/statistics/194213/crime-clearance-rate-by-type-in-the-us/



Ride with Respect 2023

Total RWR suspensions 2022: 5,354/avg 446 per month

2023: 11,179/avg 931 per month

Total 365-day suspensions 2022: 208/avg 19 month

2023: 380/avg 32 month

Total permanent bans 2022: 76; avg 6 per month

2023: 141; avg 12 per month



OT Train Patrol 2023

- Sleepers awaked
- Sleepers ejected
- Loiterers ejected
- Suspensions
- Arrests
- Hope referrals

28,440/2370 month

13,756/1,146 month

13,197/1,100 month

7424/619 month

1621/135 month

1854/155 month


152 accepted services



MPD Plain Clothes Detail 2023

- 656 Ride W Respect Suspensions
- 381 Fare Evasion citations
- 410 Copy of Charges
- 154 Custodial Arrests
- 57 Wanted Persons located
- 12 firearms seized



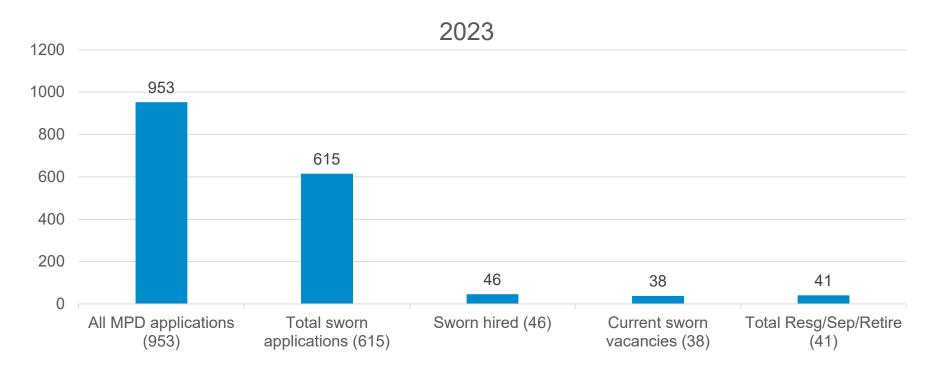


Central Precinct MPD/APD Joint Crime Suppression Detail 2023

- 189 arrests
- 34 copy of charges
- 155 physical arrests
- 22 wanted persons located
- 15 firearms seized
- 956 contacts made



MPD Hiring 2023 totals



^{*} Plus 5 on police officer hiring!



2023 Significant Accomplishments

- 6% reduction in Part 1 Crimes
- GDOT Triannual Security Audit resulted in only 8 CAPS compared to over 200 in 2020
- Received APTA Gold Star award for MPD/APD Lindbergh Bicycle Patrol
- National Commission on Accreditation for Law Enforcement Agencies (CALEA)
 4-year Site-based Assessment completed/awarded
- State Certification audit awarded for 2020-2023
- Implemented new Drone program for MPD/MARTA
- Replacement of CAD/RMS project underway (1st qtr. 2025)
- Purchased new IA software to streamline internal processes
- 20 Portable Trailer Cameras deployed for added security
- Implemented interim trip alert system for fence line at Armour Yard.



2024 Crime Initiatives

- Added enforcement around Central Precinct due to recent violence (Joint Detail/EJ with APD/UC Unit)
- North and South lines have an officer assigned to every train three 5 hours shifts per day working OT
- Top five auto theft locations will have full police coverage
- Utilization of portable cameras to assist with auto theft locations
- Added enforcement around the Airport Station due to unsheltered population and increase in traffic due to parking closures



Challenges

- Unsheltered population still have no resources from the City of Atlanta or Fulton county for sustainable placement/resources
- Airport and MARTA still at an impasse on dealing with unsheltered after closing of Airport and End of Service at MARTA; recent mtgs with APD
- No resources for mentally ill. Grady is the only temporary resource. The last two homicides and one OIS the suspects had severe mental health challenges; Tracking/HOPE requirement
- Sworn staffing levels severely reduced since 2019 (COVID/Profession since 2020 incidents)



Thank You







marta ****

Financial
Highlights
Second Quarter
Ended
DECEMBER 31, 2023



FY24 Operating Budget Highlights Second Quarter Ended December 31, 2023



Second Quarter Operations Performance December 31, 2023 (\$ in Millions)

	Actual	Budget	Va	riance
	\$	\$	\$	%
Prior Year Carry Forward	18.2	18.2	0.0	0.0%
Net Revenues	288.4	288.4	0.0	0.0%
Net Expenses	314.9	304.6	(10.3)	-3.4%
Net Surplus/(Deficit)	(8.3)	2.0	(10.3)	

COMMENTS

- YTD Net Revenues are on target for the month of December
- YTD Net Expenses are unfavorable to budget by (\$10.3M) for the month of December
- YTD Net Deficit for December is (\$8.3M) compared to a \$2.0M budget Surplus



Second Quarter Operating Revenues and Expenses December 31, 2023 (\$ in Millions)

	Actual	Budget	Var	riance
	\$	\$	\$	%
SOURCES				
Prior Year Carry Forward	18.2	18.2	0.0	0.0%
REVENUES				
Sales Tax	179.0	171.9	7.2	4.2%
Title Ad Valorem Tax	16.7	17.2	(0.5)	-2.9%
Federal Assistance	40.8	40.8	0.0	0.0%
Passenger Revenue	35.5	41.3	(5.8)	-14.0%
Lease Income	4.5	4.7	(0.2)	-4.3%
Station Parking	1.1	0.9	0.1	11.1%
Other Revenues	10.8	11.6	(8.0)	-6.9%
Net Operating Sources	306.6	306.6	0.0	0.0%
EXPENSES				
Salaries and Wages	142.9	149.0	6.1	4.1%
Overtime	20.5	19.5	(1.0)	-5.1%
Total Benefits	70.4	76.7	6.3	8.2%
Contractual Services	50.1	46.7	(3.4)	-7.3%
Total Materials and Supplies	29.6	28.0	(1.6)	-5.7%
Other Non-Labor	24.4	24.3	(0.1)	-0.4%
Gross Operating Expenses	337.9	344.2	6.3	1.8%
Less: Capital Charges	23.0	39.6	(16.6)	-41.9%
Net Operating Expenses	314.9	304.6	(10.3)	-3.4%

REVENUE COMMENTS – YTD revenues are on target

- Sales Tax performance is \$7.2M above budget due to the active local economy and the associated impact of inflation
- Passenger Revenue is below budget by (\$5.8M). Lower bus ridership, increased fare evasion and under-reported fare revenues from an accounting discrepancy are the key drivers
- Other Revenues are below budget by (\$0.8M) due to Alternative Fuel Tax Rebate

EXPENSE COMMENTS - YTD expenses are (\$10.3M) above budget

- Salaries and Wages are below budget by \$6.1M primarily due to year-to-date vacant positions
- Overtime is above budget by (\$1.0M) driven by vacancies and absenteeism
- Total Benefits are \$6.3M below budget due to lower than forecasted Healthcare claims and vacant positions
- Contractual Services are (\$3.4M) above budget largely due to System Operation Services and Operating Equipment Services
- Total Materials and Supplies are (\$1.6M) above budget largely due to Rebuilds and Repairables and Auxiliary Replacement Parts
- Capital Charges are \$16.6M unfavorable to budget and is due to lower than forecasted direct labor charges for capital projects



Current Month Operations Performance December 31, 2023 (\$ in Millions)

	Actual	Budget	Vai	riance
	\$	\$	\$	%
Prior Year Carry Forward	1.4	1.4	0.0	0.0%
Net Revenues	46.9	47.3	(0.4)	-0.8%
Net Expenses	56.6	48.7	(7.9)	-16.2%
Net (Deficit)	(8.3)	0.0	(8.3)	

COMMENTS

- Revenues are unfavorable to budget by (\$0.4M) for the month of December
- Expenses are unfavorable to budget by (\$7.9M) for the month of December
- Net Deficit for December is (\$8.3M) compared to budget



Current Month Operating Revenues and Expenses December 31, 2023 (\$ in Millions)

	Actual	Budget	Variance	
	\$	\$	\$	%
SOURCES				
Prior Year Carry Forward	1.4	1.4	0.0	0.0%
REVENUES				
Sales Tax	29.0	29.0	0.0	0.0%
Title Ad Valorem Tax	2.8	2.9	(0.1)	-3.4%
Federal Assistance	6.8	6.8	0.0	0.0%
Passenger Revenue	5.1	6.5	(1.4)	-21.5%
Lease Income	0.7	0.8	(0.1)	-12.5%
Station Parking	0.2	0.1	0.1	100.0%
Other Revenues	2.3	1.2	1.1	91.7%
Net Operating Revenues	48.3	48.7	(0.4)	-0.8%
EXPENSES				
Salaries and Wages	25.6	23.1	(2.5)	-10.8%
Overtime	3.5	3.3	(0.2)	-6.1%
Total Benefits	12.6	11.8	(8.0)	-6.8%
Contractual Services	10.0	9.4	(0.6)	-6.4%
Total Materials and Supplies	5.1	4.5	(0.6)	-13.3%
Other Non-Labor	3.6	2.8	(8.0)	-28.6%
Gross Operating Expenses	60.4	54.9	(5.5)	-10.0%
Less: Capital Charges	3.8	6.2	(2.4)	-38.7%
Net Operating Expenses	56.6	48.7	(7.9)	-16.2%

REVENUE COMMENTS – Monthly revenues are (\$0.4M) below budget

- Passenger Revenue is below budget by (\$1.4M) due to a combination of an accounting discrepancy and lower fare per boarding on bus
- Other Revenues are above budget by \$1.1M due to higher than forecasted investment income.

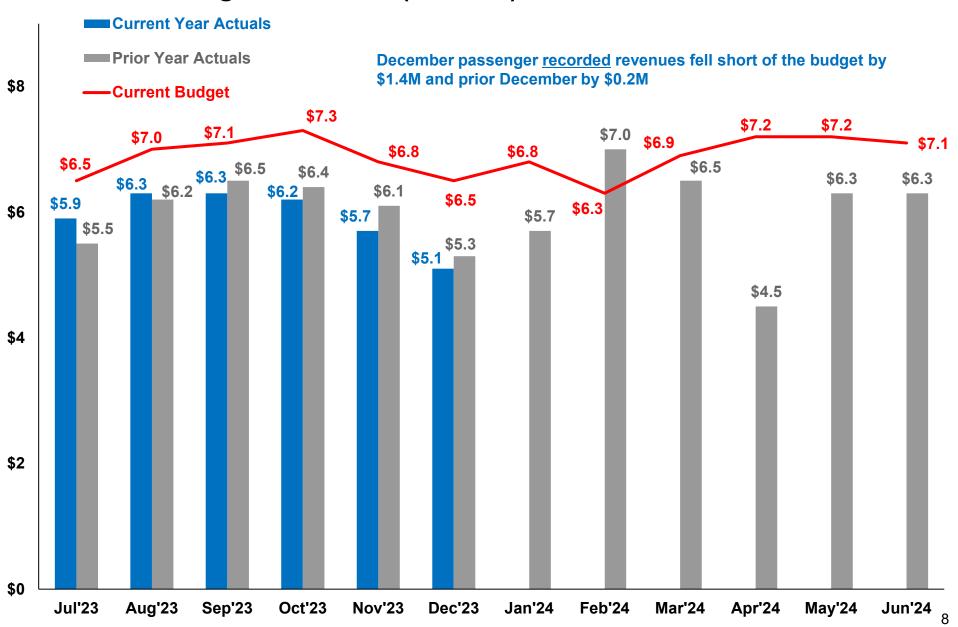
EXPENSE COMMENTS – Monthly expenses are (\$7.9M) above budget

- Salaries and Wages are above budget by (\$2.5M) primarily due to retro pay associated with the new Union contract
- Total Benefits are above budget by (\$0.8M) largely due to a high number of Healthcare claims in December
- Contractual Services are (\$0.6M) above budget largely due to increased Operating Equipment contracts, and Buildings & Grounds expenses offset by favorable professional services and external support contracts
- Total Materials and Supplies are (\$0.6M) above budget largely due to Rebuilds and Repairable expenses and the timing of Track & Structures expenses.
- Other Non-Labor Expenses are (\$0.8M) above budget largely due increases in third party liability reserves
- Capital Charges are (\$2.4M) unfavorable to budget due to lower than forecasted direct labor charges for capital projects

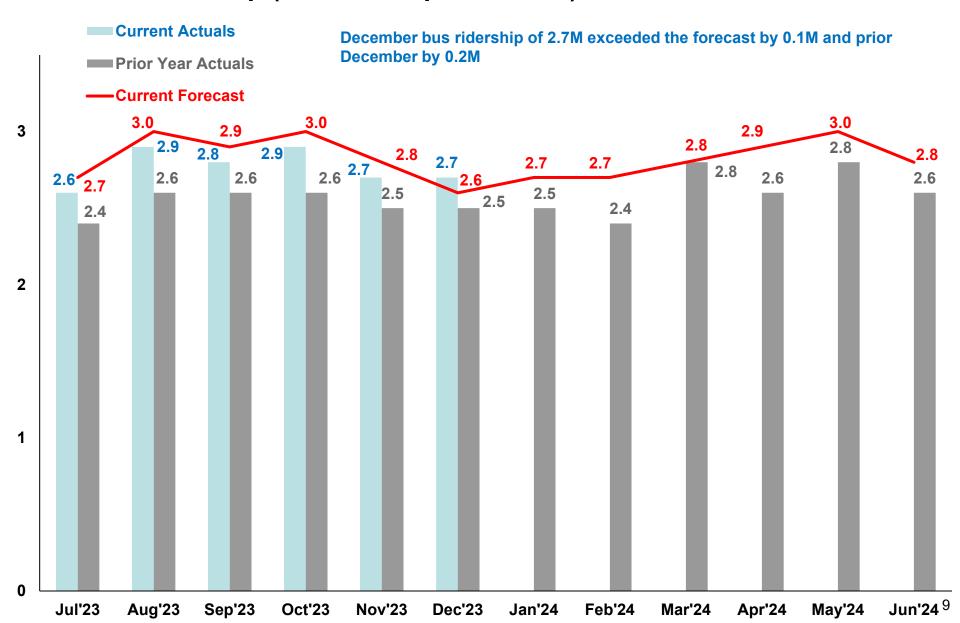


FY24
December
Ridership
Key Performance Indicators

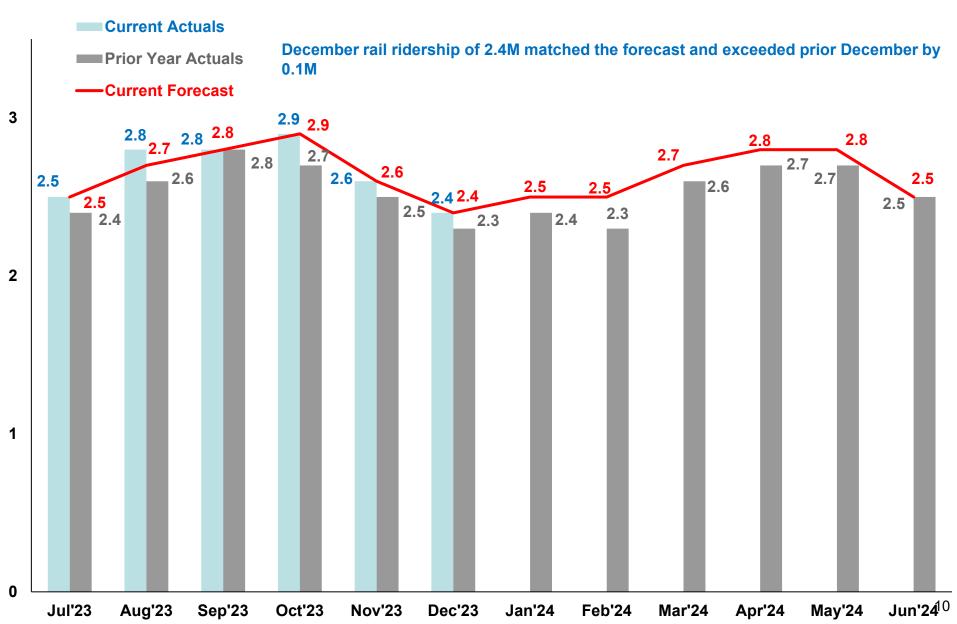
Passenger Revenues (millions)



Bus Ridership (unlinked trips, millions)



Rail Ridership (unlinked trips, millions)









FY24 Capital Highlights Quarter Ended December 31, 2023

Capital Sources and Uses by Category - State of Good Repair (SGR) Year-To-Date thru December 2023

	YTD ACTUAL	YTD BUDGET		
	\$	\$	\$	%
SOURCES OF FUNDS				
Beginning Balance	67.7	5.4	62.3	1153.7%
Sales Tax	134.1	128.9	5.3	4.1%
Federal Funds	16.8	42.0	-25.2	-60.0%
Other Revenue	2.1	0.5	1.6	320.0%
Total Sources of Funds	220.7	176.8	44.0	24.9%
USES				
Facilities & Stations	33.0	71.2	38.1	53.6%
Maintenance of Way	6.7	15.3	8.6	56.0%
Non-Asset	24.9	46.2	21.3	46.2%
Systems	24.1	61.8	37.6	60.9%
Vehicles	30.2	33.7	3.5	10.4%
Subtotal CIP:	119.0	228.2	109.2	47.8%
Debt Service	70.9	75.8	4.8	6.4%
Total Uses	189.9	303.9	114.0	37.5%

Top 10 Projects by Expenditures - State of Good Repair (SGR) Year-To-Date thru December 2023

					Annual	
				Actuals	Budget	% Annual
Rank	Project	Project Name	Category	\$M	\$M	Budget
1	32177	Rail Station Rehabilitation	Facilities	16.4	51.9	31.6%
2	32130	CQ400 New Rail Car Procurement	Vehicles	13.7	30.3	45.2%
3	32246	CPMO (SGR)	Non-Asset	7.7	24.0	32.0%
4	31701	Track Renovation Phase IV	MOW	6.5	21.5	30.0%
5	32303	I-285 Top End BRT	Non-Asset	5.9	9.9	59.8%
6	31748	Bus Procurement	Vehicles	5.4	5.3	102.8%
7	32276	Parking Lot Repair	Facilities	4.9	20.7	23.8%
8	32242	Clayton Bus Maintence Facility	Non-Asset	4.9	8.5	57.6%
9	32299	MARTA Site Relocation	Facilities	4.7	14.5	32.2%
10	32272	Radio System Upgrade Program	Systems	4.4	11.1	39.9%
		Total - Top 10 Projects	-	\$74.5	\$197.7	37.7%

Capital Sources and Uses by Category - More MARTA - City of Atlanta Year-To-Date thru December 2023

	YTD ACTUAL	YTD BUDGET	BUDG VARIA	
	\$	\$	\$	%
SOURCES OF FUNDS				
Sales Tax	27.7	26.6	1.1	4.1%
Other Revenue	4.9	4.9	0.0	0.0%
Total Sources of Funds	32.6	31.5	1.1	3.4%
USES				
Non-Asset	9.6	109.0	99.4	91.2%
Total Uses	9.6	109.0	99.4	91.2%

Top Projects by Expenditures - More MARTA - City of Atlanta Year-To-Date thru December 2023

					Annual	
				Actuals	Budget	% A nnual
Rank	Project	Project Name	Category	\$M	\$M	Budget
1	40001.170701	MARTA Rapid Summerhill	Expansion	5.63	48.0	11.7%
2	40001.170708	Five Points Station Transformation	Expansion	3.59	62.0	5.8%
3	40001.170720/21	Cleveland Ave/Metropolitan Pwky (ART)	Expansion	0.24	30.0	0.8%
4	40002.170701	CPMO City of Atlanta Comm	Expansion	0.10	1.0	10.0%
5	40001.170704	Streetcar East Extension (LRT)	Expansion	0.08	12.0	0.6%
6	40001.170702	Campbellton/Greenbriar (BRT)	Expansion	0.05	17.8	0.3%
7	40001.170713	Clifton Corridor (HCT)	Expansion	0.05	27.0	0.2%
8	40001.170700	More MARTA Program	Expansion	0.03	1.0	2.7%
		Total - Top Projects		9.77	\$198.8	4.9%

Capital Sources and Uses by Category - Clayton County Expansion Year-To-Date thru December 2023

	YTD ACTUAL	YTD BUDGET	BUDGET VARIANCE	
	\$	\$	\$	%
SOURCES OF FUNDS				
Sales Tax	17.2	16.5	0.7	4.1%
Other Revenue	4.3	4.3	0.0	0.0%
Total Sources of Funds	21.5	20.8	0.7	3.2%
USES				
Non-Asset	2.1	14.4	12.3	85.4%
Total Uses	2.1	14.4	12.3	85.4%

Top Projects by Expenditures - Clayton County Expansion Year-To-Date thru December 2023

					Annual	
				Actuals	Budget	% Annual
Rank	Project	Project Name	Category	\$M	\$M	Budget
1	70002.170700	Clayton Multipurpose O&M	Expansion	1.3	1.7	76.1%
2	70003.170700	Clayton Southlake (BRT)	Expansion	0.3	18.0	1.8%
3	70003.170701	Justice Center Transit Hub	Expansion	0.2	1.0	23.0%
4	70004.170701	CPMO Clayton County Comm	Expansion	0.2	0.5	37.6%
5	70000.170700	Clayton SR54 (BRT)	Expansion	0.0	4.7	0.9%
		Total - Top Projects		\$2.1	\$25.9	8.1%



Thank You

